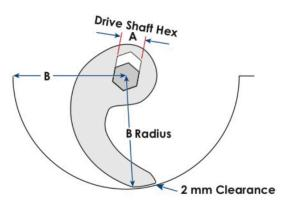
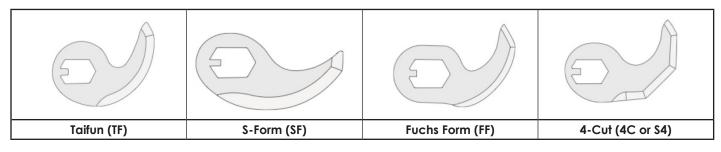
Ordering Guide: Bowl Chopper Blade Measuring and Ordering Guide

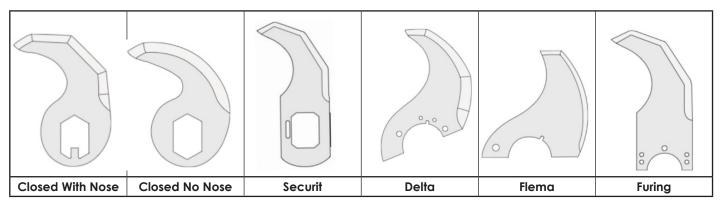
- 1. Specify shape of blades: Taifun/4 Cut/Delta or other.
- 2. Machine brand and model number.
- 3. Measurement of drive shaft hex diameter (A).
- 4. Measurement of radius: From center of hex to shortest distance of bowl (B) (bottom or side).
- 5. Blade should be 2 mm from full radius measurement for proper clearance and use.



Blade Forms



Blade Fixations



Blade Pattern Applications



Recommended for coarse ground meat





Recommended for fine raw sausage

8 Blade Pattern



Recommended for fine emulsion

10 Blade Pattern



Recommended for very fine emulsion

12 Blade Pattern



Recommended for very fine emulsion